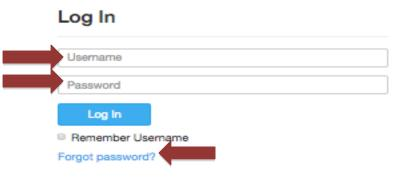
Shaker Heights City Schools-<u>www.edivation.com</u> LOCATING AND VIEWING PD360 VIDEOS

1. Go to <u>www.edivation.com</u> and log in. Your username will be your school email address (ex: <u>smith j@shaker.org</u>). If you don't know your password click the blue 'Forgot Password' link and your password will be emailed to your school email.



2. After you are logged in, select 'Resources'.



3. Select 'Videos'.



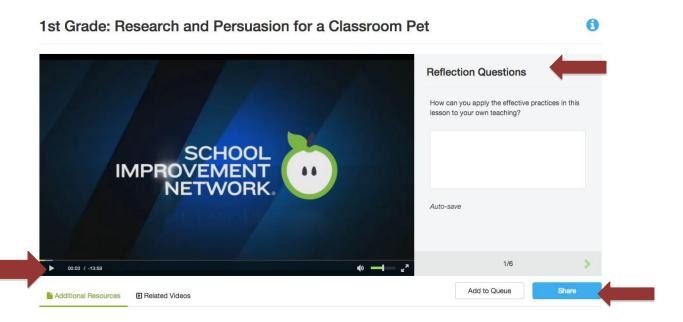
Shaker Heights City Schools-<u>www.edivation.com</u> LOCATING AND VIEWING PD360 VIDEOS

4. To search for PD content - select your grade level.

Videos

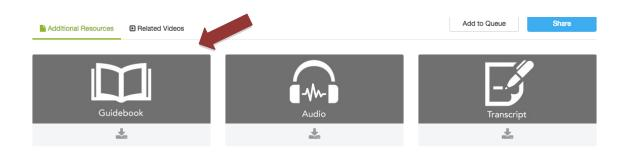


5. Select a PD video to watch. There are '**Reflection Questions'** available for each video. You can '**Share'** a video with others by selecting the blue Share icon.



Shaker Heights City Schools-<u>www.edivation.com</u> LOCATING AND VIEWING PD360 VIDEOS

6. Select the '**Guidebook'** to view the lesson plan from the PD video or any other additional resources to support the lesson/strategy. This will open as a separate PDF.



7. To search our entire library by PD topic or presenter, use the **'Search'** tab at the top of the page.



8. From any page in Edivation you can access the Help page by clicking on **'Help'** in the upper right corner.



When you click on Help there are four options to choose from:

- 1. What's new?- This will show you any updates to Edivation (added content and functionality).
- 2. How do I....?- This will give take you to user guides with directions on how to use all the different aspects of Edivation.
- 3. Teach Me- These are Distance Learning courses. They are self paced, interactive courses that teach some of the basics of how to use Edivation.
- 4. Something's Wrong- This has all the information you need to reach Support for School Improvement Network.